

Quick Connect Guides

SPW Standard PAC i Splits




Indoor Unit Model **Outdoor Unit Model** SPW 1:1 Inverter 185 H Standard PAC SPW CR 184 GVH56B **PIPING** SUCTION 1/2" 1/4" LIQUID GAS PRE CHARGE LENGTH 30m ADDITIONAL CHARGE 20 g/m MAXIMUM PIPING LENGTH 40m INTERCONNECTING WIRING SUGGESTED CABLE SIZE 0.75 mm (Shielded) NUMBER OF CORES POWER SUPPLY WIRING INDOOR UNIT POWER SUPPLY 5a Single Phase **OUTDOOR UNIT POWER SUPPLY** 16a Single Phase REMOTE CONTROLLER WIRING 0.75 mm (Shielded) SUGGESTED CABLE SIZE NUMBER OF CORES WIRING DIAGRAM 1 L INDOOR UNIT OUTDOOR UNIT 2N 2N **=** 240/1/50 (POWER SUPPLY 240/1/50 POWER SUPPLY 11 1 L 2N 2N R1 R1 REMOTE CONT

DOWNLOADS

Fuses & Isolators Not Shown - All Electrical Works Should Be To IEE Regs

Indoor Unit Power Supply Can Be Seperate Spur Or Looped From Outdoor And Terminated Fused Isolator Interconnecting Cable (U1 & U2) 0.75 mm Shielded


Indoor Unit Model Outdoor Unit Model Standard PAC SPW CR 254 GVH56B / GVH8B SPW 1:1 Inverter 255 H **PIPING** SUCTION 5/8" LIQUID 3/8" GAS PRE CHARGE LENGTH 30m ADDITIONAL CHARGE 40 g/m MAXIMUM PIPING LENGTH 50m INTERCONNECTING WIRING SUGGESTED CABLE SIZE 0.75 mm (Shielded) NUMBER OF CORES POWER SUPPLY WIRING INDOOR UNIT POWER SUPPLY 5a Single Phase GVH56B 20a Single Phase - GVH8B 10a Three Phase **OUTDOOR UNIT POWER SUPPLY** REMOTE CONTROLLER WIRING SUGGESTED CABLE SIZE 0.75 mm (Shielded) NUMBER OF CORES WIRING DIAGRAM 1 L 1 L INDOOR UNIT OUTDOOR UNIT 2N 2N



Installation Manual

Technical Data & Service Manual

Indoor Unit Model Outdoor Unit Model Standard PAC SPW CR 364 GVH56B / GVH8B SPW 1:1 Inverter 365 H **PIPING** SUCTION 5/8" LIQUID 3/8" GAS PRE CHARGE LENGTH 30m ADDITIONAL CHARGE 40 g/m MAXIMUM PIPING LENGTH 50m INTERCONNECTING WIRING SUGGESTED CABLE SIZE 0.75 mm (Shielded) NUMBER OF CORES POWER SUPPLY WIRING INDOOR UNIT POWER SUPPLY 5a Single Phase GVH56B 25a Single Phase - GVH8B 10a Three Phase **OUTDOOR UNIT POWER SUPPLY** REMOTE CONTROLLER WIRING SUGGESTED CABLE SIZE 0.75 mm (Shielded) NUMBER OF CORES WIRING DIAGRAM 1 L INDOOR UNIT OUTDOOR UNIT 2N 2N **=**



Indoor Unit Model Outdoor Unit Model Standard PAC SPW CR 484 GVH56B / GVH8B SPW 1:1 Inverter 485 H **PIPING** SUCTION 5/8" LIQUID 3/8" GAS PRE CHARGE LENGTH 30m ADDITIONAL CHARGE 40 g/m MAXIMUM PIPING LENGTH 50m INTERCONNECTING WIRING SUGGESTED CABLE SIZE 0.75 mm (Shielded) NUMBER OF CORES POWER SUPPLY WIRING INDOOR UNIT POWER SUPPLY 5a Single Phase GVH56B 32a Single Phase - GVH8B 16a Three Phase **OUTDOOR UNIT POWER SUPPLY** REMOTE CONTROLLER WIRING SUGGESTED CABLE SIZE 0.75 mm (Shielded) NUMBER OF CORES WIRING DIAGRAM 1 L INDOOR UNIT OUTDOOR UNIT 2N 2N <u></u> 240/1/50 (POWER SUPPLY 240/1/50 POWER 11 1 L 2 N

Fuses & Isolators Not Shown - All Electrical Works Should Be To IEE Regs

R:1

Indoor Unit Power Supply Can Be Seperate Spur Or Looped From Outdoor And Terminated Fused Isolator Interconnecting Cable (U1 & U2) 0.75 mm Shielded

DOWNLOADS

REMOTE CONT

R1

Indoor Unit Model Outdoor Unit Model Standard PAC SPW CR 604 GVH56B / GVH8B SPW 1:1 Inverter 605 H **PIPING** SUCTION 5/8" LIQUID 3/8" GAS PRE CHARGE LENGTH 30m ADDITIONAL CHARGE 40 g/m MAXIMUM PIPING LENGTH 50m INTERCONNECTING WIRING SUGGESTED CABLE SIZE 0.75 mm (Shielded) NUMBER OF CORES POWER SUPPLY WIRING INDOOR UNIT POWER SUPPLY 5a Single Phase GVH56B 40a Single Phase - GVH8B 16a Three Phase **OUTDOOR UNIT POWER SUPPLY** REMOTE CONTROLLER WIRING SUGGESTED CABLE SIZE 0.75 mm (Shielded) NUMBER OF CORES WIRING DIAGRAM 1 L INDOOR UNIT OUTDOOR UNIT 2N 2N <u></u> 240/1/50 (POWER SUPPLY 240/1/50 POWER 11 1 L 2 N

Fuses & Isolators Not Shown - All Electrical Works Should Be To IEE Regs

R:1

Indoor Unit Power Supply Can Be Seperate Spur Or Looped From Outdoor And Terminated Fused Isolator Interconnecting Cable (U1 & U2) 0.75 mm Shielded

DOWNLOADS

REMOTE CONT

R1

Indoor Unit Model
SPW 2:1 Inverter 125 H

Outdoor Unit Model
Standard PAC SPW CR 484 GVH56B / GVH8B

PIPING

SUCTION

5/8" to joint 1/2" from joint to indoor

LIQUID

3/8" to joint 1/4" from joint to indoor

GAS PRE CHARGE LENGTH

30m

ADDITIONAL CHARGE

3/8" = 40 g/m & 1/4" = 20 g/m

MAXIMUM PIPING LENGTH

50m

INTERCONNECTING WIRING

SUGGESTED CABLE SIZE

0.75 mm (Shielded)

NUMBER OF CORES

2

POWER SUPPLY WIRING

INDOOR UNIT POWER SUPPLY

5a Single Phase

OUTDOOR UNIT POWER SUPPLY

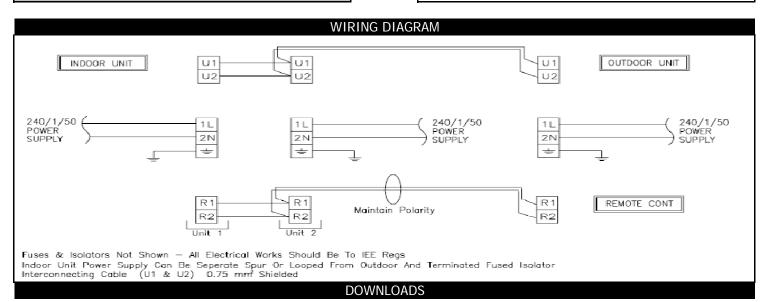
GVH56B 32a Single Phase - GVH8B 16a Three Phase

REMOTE CONTROLLER WIRING

SUGGESTED CABLE SIZE

0.75 mm (Shielded)

NUMBER OF CORES



Indoor Unit Model SPW 2:1 Inverter 255 H Outdoor Unit Model
Standard PAC SPW CR 484 GVH56B / GVH8B

	ь	N)
121	12	IN	(-

SUCTION	5/8"
565.16.1	
LIOUID	2/0
LIQUID	3/8"
GAS PRE CHARGE LENGTH	30m
ADDITIONAL CHADCE	40 0/22
ADDITIONAL CHARGE	40 g/m
MAXIMUM PIPING LENGTH	50m

INTERCONNECTING WIRING

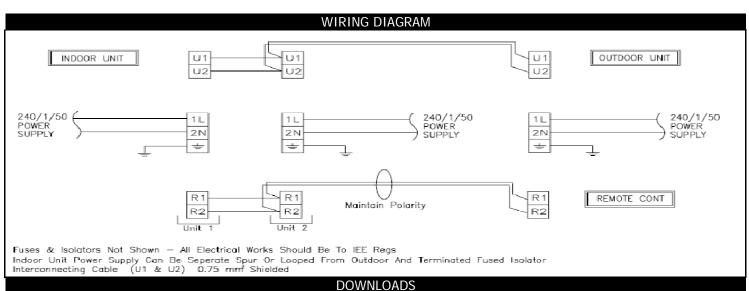
	_	
SUGGESTED CABLE SIZE		0.75 mm (Shielded)
NUMBER OF CORES	Γ	2

POWER SUPPLY WIRING

INDOOR UNIT POWER SUPPLY	5a Single Phase
OUTDOOR LINIT POWER SUPPLY	GVH56B 32a Single Phase - GVH8B 16a Three Phase

REMOTE CONTROLLER WIRING

SUGGESTED CABLE SIZE	0.75 mm (Shielded)
NUMBER OF CORES	2



Indoor Unit Model SPW 3:1 Inverter 165 H Outdoor Unit Model
Standard PAC SPW CR 484 GVH56B / GVH8B

PIPING

SUCTION

5/8" to joint 1/2" from joint to indoor

LIQUID

3/8" to joint 1/4" from joint to indoor

GAS PRE CHARGE LENGTH

30m

ADDITIONAL CHARGE

3/8" = 40 g/m & 1/4" = 20 g/m

MAXIMUM PIPING LENGTH

50m

INTERCONNECTING WIRING

SUGGESTED CABLE SIZE

0.75 mm (Shielded)

NUMBER OF CORES

2

POWER SUPPLY WIRING

INDOOR UNIT POWER SUPPLY

5a Single Phase

OUTDOOR UNIT POWER SUPPLY

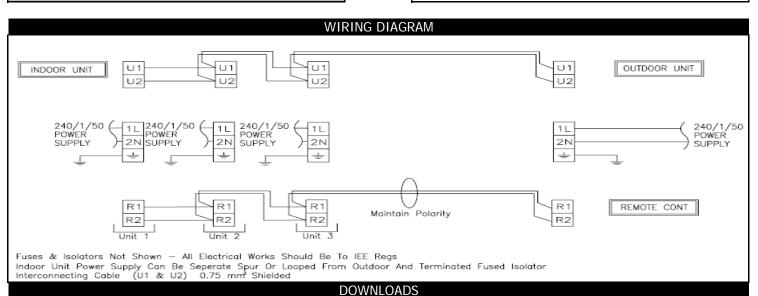
GVH56B 32a Single Phase - GVH8B 16a Three Phase

REMOTE CONTROLLER WIRING

SUGGESTED CABLE SIZE

0.75 mm (Shielded)

NUMBER OF CORES



Indoor Unit Model SPW 3:1 Inverter 185 H Outdoor Unit Model
Standard PAC SPW CR 604 GVH56B / GVH8B

PIPING

SUCTION

5/8" to joint 1/2" from joint to indoor

LIQUID

3/8" to joint 1/4" from joint to indoor

GAS PRE CHARGE LENGTH

30m

ADDITIONAL CHARGE

3/8" = 40 g/m & 1/4" = 20 g/m

MAXIMUM PIPING LENGTH

50m

INTERCONNECTING WIRING

SUGGESTED CABLE SIZE

0.75 mm (Shielded)

NUMBER OF CORES

2

POWER SUPPLY WIRING

INDOOR UNIT POWER SUPPLY

5a Single Phase

OUTDOOR UNIT POWER SUPPLY

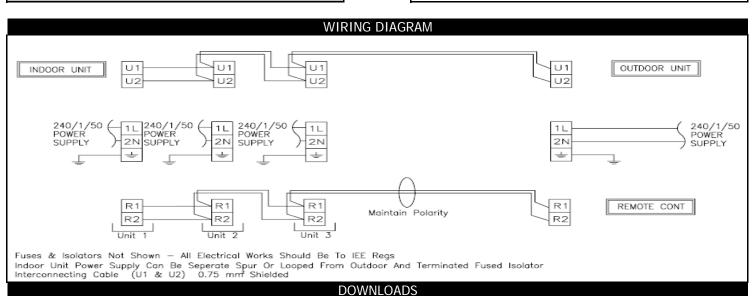
GVH56B 40a Single Phase - GVH8B 16a Three Phase

REMOTE CONTROLLER WIRING

SUGGESTED CABLE SIZE

0.75 mm (Shielded)

NUMBER OF CORES



Indoor Unit Model
SPW 4:1 Inverter 125 H

Outdoor Unit Model
Standard PAC SPW CR 484 GVH56B / GVH8B

PIPING

SUCTION

5/8" to joint 1/2" from joint to indoor

LIQUID

3/8" to joint 1/4" from joint to indoor

GAS PRE CHARGE LENGTH

30m

ADDITIONAL CHARGE

3/8" = 40 g/m & 1/4" = 20 g/m

MAXIMUM PIPING LENGTH

50m

INTERCONNECTING WIRING

SUGGESTED CABLE SIZE

0.75 mm (Shielded)

NUMBER OF CORES

2

POWER SUPPLY WIRING

INDOOR UNIT POWER SUPPLY

5a Single Phase

OUTDOOR UNIT POWER SUPPLY

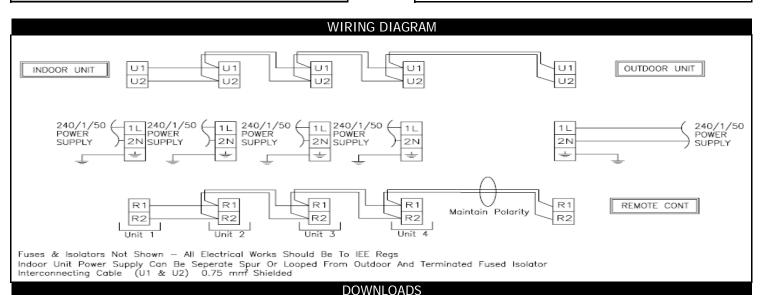
GVH56B 32a Single Phase - GVH8B 16a Three Phase

REMOTE CONTROLLER WIRING

SUGGESTED CABLE SIZE

0.75 mm (Shielded)

NUMBER OF CORES



Indoor Unit Model SPW 4:1 Inverter 165 H Outdoor Unit Model
Standard PAC SPW CR 604 GVH56B / GVH8B

PIPING

SUCTION

5/8" to joint 1/2" from joint to indoor

LIQUID

3/8" to joint 1/4" from joint to indoor

GAS PRE CHARGE LENGTH

30m

ADDITIONAL CHARGE

3/8" = 40 g/m & 1/4" = 20 g/m

MAXIMUM PIPING LENGTH

50m

INTERCONNECTING WIRING

SUGGESTED CABLE SIZE

0.75 mm (Shielded)

NUMBER OF CORES

2

POWER SUPPLY WIRING

INDOOR UNIT POWER SUPPLY

5a Single Phase

OUTDOOR UNIT POWER SUPPLY

GVH56B 40a Single Phase - GVH8B 16a Three Phase

REMOTE CONTROLLER WIRING

SUGGESTED CABLE SIZE

0.75 mm (Shielded)

NUMBER OF CORES

